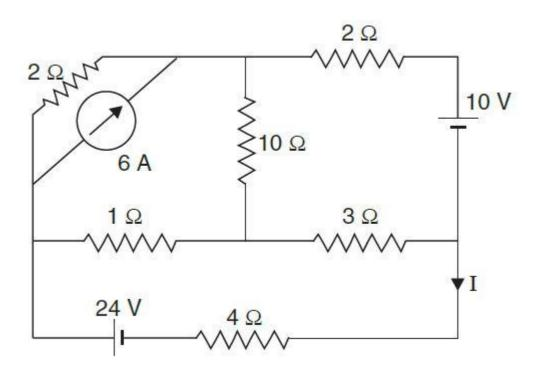
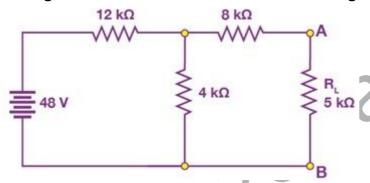
Printed	Page:- 05	Subject Code:- ACSBS0102
	<b>F</b>	Roll. No:
	NOIDA INSTITUTE OF ENGINEERING A	ND TECHNOLOGY, GREATER NOIDA
	(An Autonomous Institute Aff	iliated to AKTU, Lucknow)
	В.Тес	:h
	SEM: I - CARRY OVER THEORY EX	
	Subject: Principles of El	
	2 Hours	Max. Marks: 5
	Instructions:	
		er with the correct course, code, branch etc.
		ons -A, B, & C. It consists of Multiple Choic
	ns (MCQ's) & Subjective type questions.	on right, hand side of each question
	num marks for each question are indicated ate your answers with neat sketches wherev	
	ne suitable data if necessary.	er necessary.
	ably, write the answers in sequential order.	
•		material after a blank sheet will not b
	d/checked.	
	SECTION	A 15
1 Attem	npt all parts:-	
		, in a second of the second of
1-a.		ering a source, all other voltage sources
	are? (CO2)	
	(a) Open circuited	
	(b) Short circuited	
	(c) Change its position	
	(d) Removed from the circuit	
1-b.	In a series L-C circuit at the resonant fre	equency the (CO3)
	(a) Current is maximum	
	(b) Current is minimum	
	(c) Impedance is maximum	
	(d) Voltage across C is minimum	
1-c.	If a sinusoidal wave has frequency of the following equation represents this v	50 Hz with 30 A r.m.s. current which of wave? (CO3)

(a) 42.42 sin 314 t

	(D) 00 SIII 25 L	
	(c) 30 sin 50 t	
	(d) 84.84 sin 25 t	
1-d.	The total capacitance of capacitors connected in parallel is given by(CO4)	1
	(a) product of the individual capacitors in parallel	
	(b) sum of all the individual capacitors in parallel	
	(c) sum of their reciprocals	
	(d) product of their reciprocals	
1-e.	A is thermally sensitive resistor that exhibits a large change in resistance.(CO5)	1
	(a) Thermistor	
	(b) Resistance Thermometer	
	(c) Thermocouple	
	(d) Semiconductor based sensor	
2. Atten	npt all parts:-	
2.a.	Explain Kirchhoff's first law obeys law of conversation of charge. (CO1)	2
2.b.	Find the equivalent star of the delta connection having 10, 5 and 15 ohm resistances.(CO2)	2
2.c.	If $v = 200 \sin (377t - 30) V$ and $i = 8 \sin (377t - 30) A$ . What will be power factor? (CO3)	2
2.d.	Why is the lamination insulated from each other in a transformer?(CO4)	2
2.e.	Mention the factors on which earthing depend. (CO5)	2
	SECTION B	15
3. Answ	ver any <u>three</u> of the following:-	
3-a.	By using mesh analysis determine the current in the 4 $\Omega$ resistance of the circuit shown in Fig. (CO1)	5



3-b. Find thevenin voltage, thevenin resistance and the load current flowing 5 through load resistor in the circuit below using Thevenin's Theorem.(CO2)

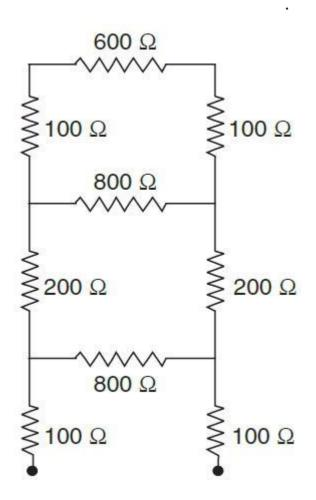


- 3.c. A coil of resistance 8 and inductance 150 mH, is connected in series with a 100  $\,^5$   $\,^{}$   $\,^{}$   $\,^{}$  F capacitor, across a 240 V, 50 Hz a.c. supply. Calculate (a) the circuit current, (b) the circuit phase angle, (c) the voltage across the coil, (d) the voltage across the capacitor, and (e) the power dissipated in the circuit. (CO3)
- 3.d. The no-load ratio required in a single-phase 50 Hz transformer is 6600/600 V. If 5 the maximum value of flux in the core is to be about 0.08 Wb, find the number of turns in each winding (CO4)
- 3.e. Discuss the different thermocouple laws for the measurement of temperature? 5 (CO5)

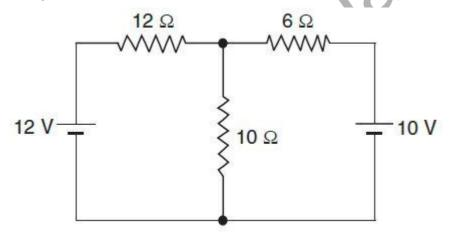
SECTION C 20

### 4. Answer any one of the following:-

4-a. What is the equivalent resistance of the network shown in Fig.(CO1) 4

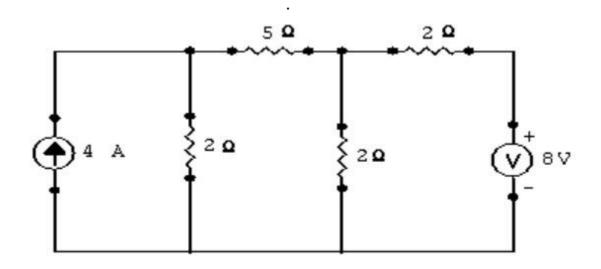


4-b. In the circuit of Fig. , find the current through each resistor using nodal 4 analysis.(CO1)



# 5. Answer any <u>one</u> of the following:-

5-a. In the given circuit calculate current across  $5\Omega$  resistance by using 4 superposition theorem. (CO2)



5-b.	Derive the expression for Star to Delta transformation. (CO <sub>2</sub>	.)

#### 4

4

#### 6. Answer any one of the following:-

- 6-a. A non- inductive resistance of  $10~\Omega$  is connected in series with an inductive coil across 200V, 50Hz ac supply, the current drawn by the series combination is 10A. The resistance of the coil is  $2\Omega$ . Determine (i) inductance of coil. (ii) Power factor. (iii) Voltage across the coil. (CO3)
- 6-b. If the bandwidth of a resonant circuit is 10 kHz and lower half power frequency 4 is 120 kHz. Find upper half power frequency and quality factor of resonant circuit. (CO3)

#### 7. Answer any one of the following:-

7-a. Draw the equivalent circuit of transformer. (CO4)

4

4

7-b. What are the various types of losses in transformer? Discuss the suitable methods to reduce them. (CO4)

## 8. Answer any one of the following:-

8-a. Discuss the type of material used in earth electrode. (CO5)

4

8-b. Draw and explain B-H curve for a magnetic material. (CO5)

4